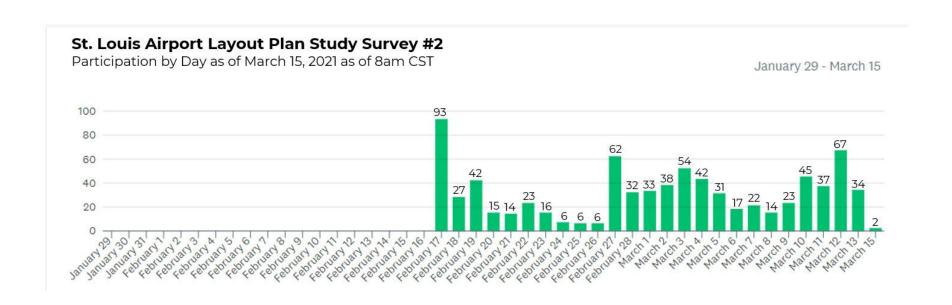
STL ALP UPDATE PUBLIC SURVEY #2 RESPONSES

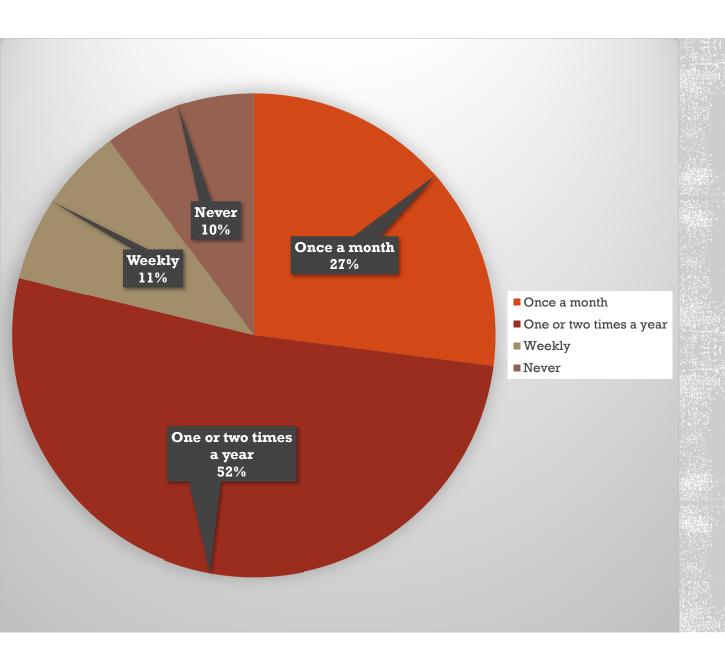
April 8, 2021





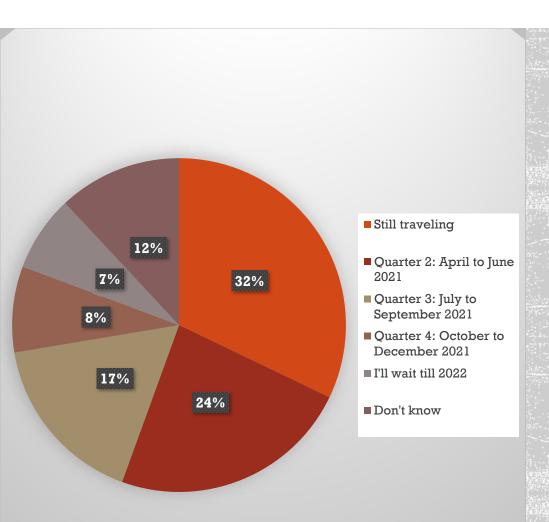
SURVEY #2 OVERVIEW

- The survey was open from February 17 to March $15^{\rm th}$, 2021
- The survey link was shared on STL social media platforms and the flystl.com website
- The survey link was shared by industry partners on social media
- A total of 820 people took the survey



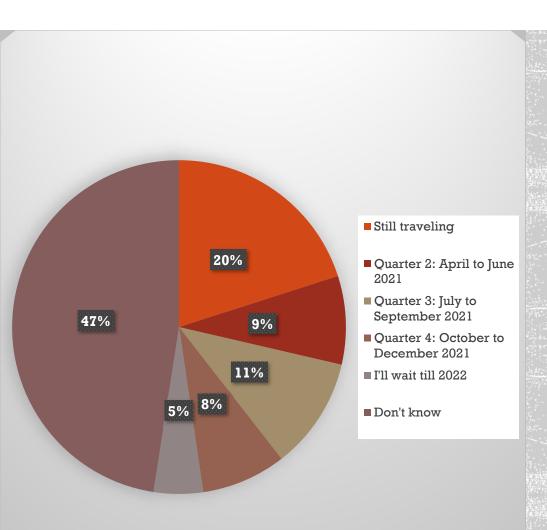
BEFORE COVID, HOW OFTEN DID YOU FLY OUT OF/INTO ST. LOUIS LAMBERT AIRPORT?

 90% of respondents were traveling weekly, monthly or one-two times a year



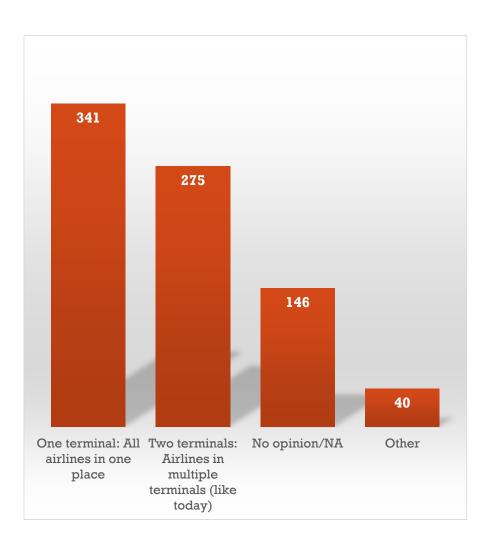
WHEN DO YOU ANTICIPATE TO TRAVEL AGAIN FOR LEISURE?

- 32% of respondents are still traveling
- 81% of respondents are still traveling or plan to travel in 2021



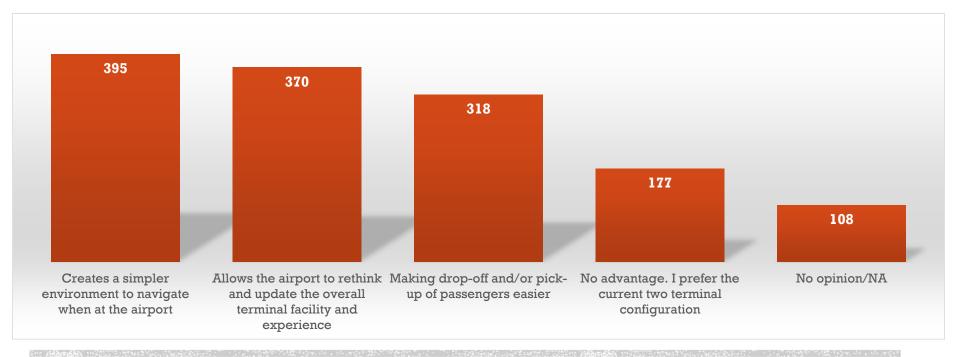
WHEN DO YOU ANTICIPATE TO TRAVEL AGAIN FOR BUSINESS?

- 47% of respondents are not sure on when business travel will resume
- 20% of respondents are still traveling for business

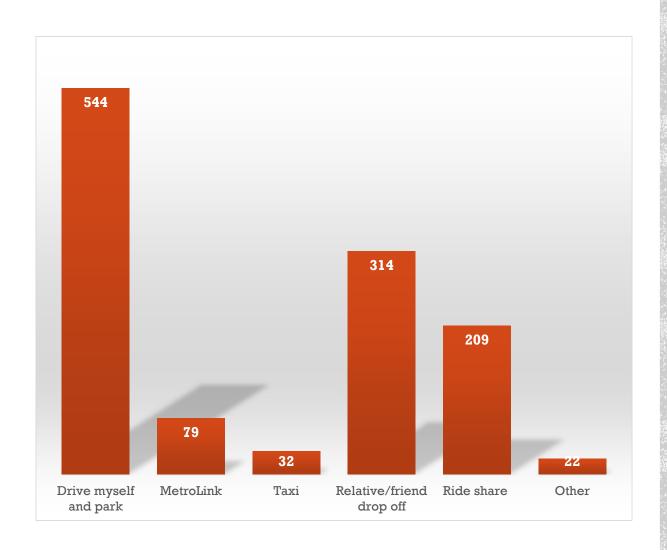


DO YOU PREFER ONE TERMINAL WITH ALL AIRLINES IN IT OR TWO TERMINALS AS WE HAVE NOW?

- 42% of respondents prefer one terminal
- Many comments discussed connecting terminals if two terminals
- Comments on space revolved around capacity and efficiency of the terminal (no matter if one or two terminals)

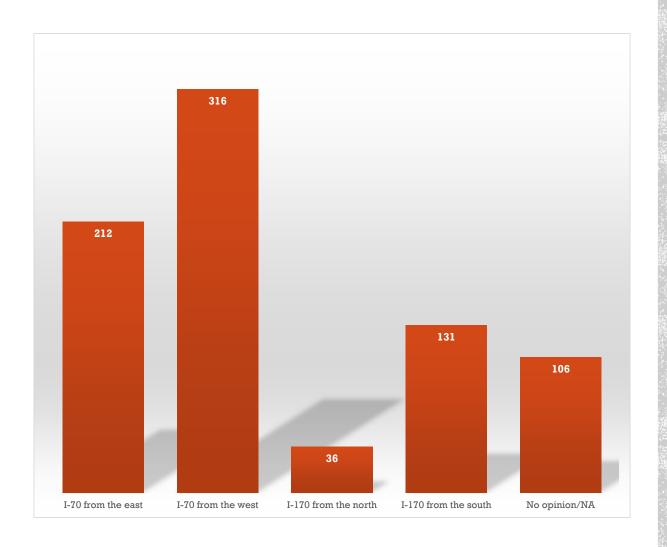


WHAT ARE THE ADVANTAGES FOR THE AIRPORT HAVING ONE TERMINAL?



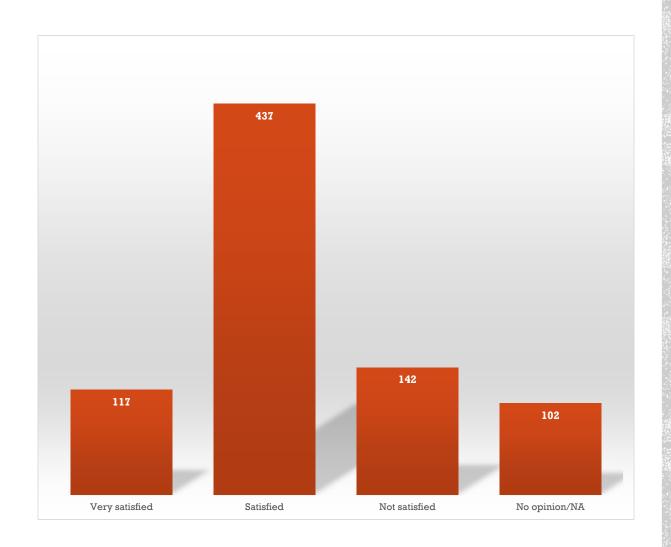
HOW DO YOU USUALLY GET TO THE AIRPORT?

- Respondents could chose more than one option
- Nearly 50% of responses drive themselves



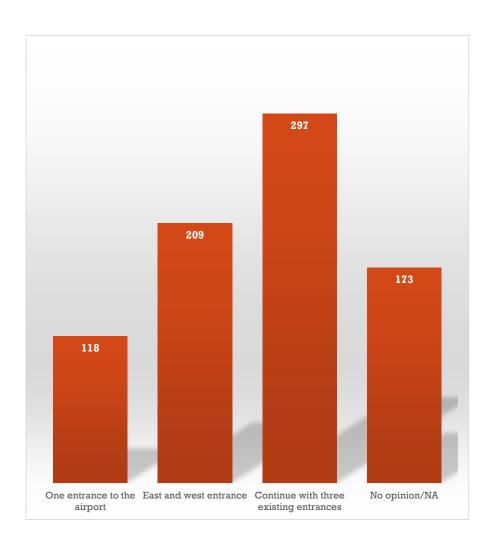
IF YOU DRIVE TO THE AIRPORT, WHAT EXIT DO YOU USE TO GET OFF THE INTERSTATE SYSTEM?

• 65% of respondents use I-70



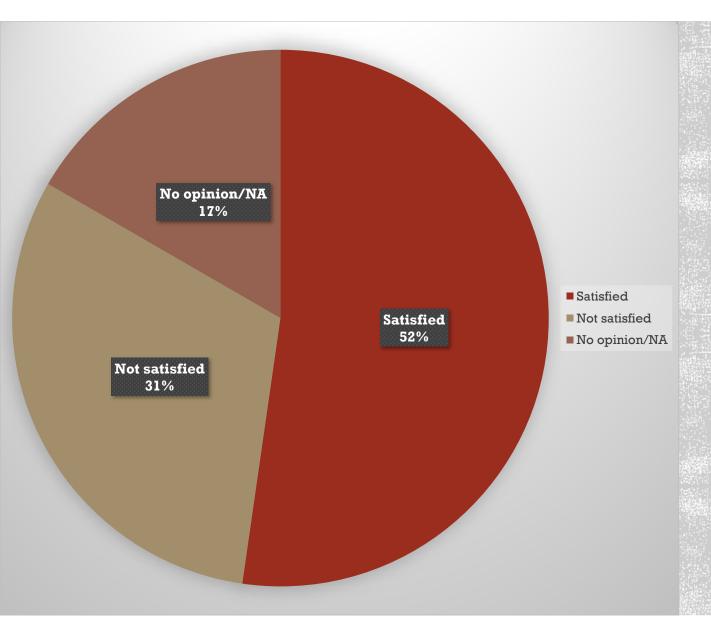
RATE YOUR EXPERIENCE ON ACCESS TO THE AIRPORT WITH A PERSONAL VEHICLE

 69% of respondents are satisfied or very satisfied with accessing the airport experience



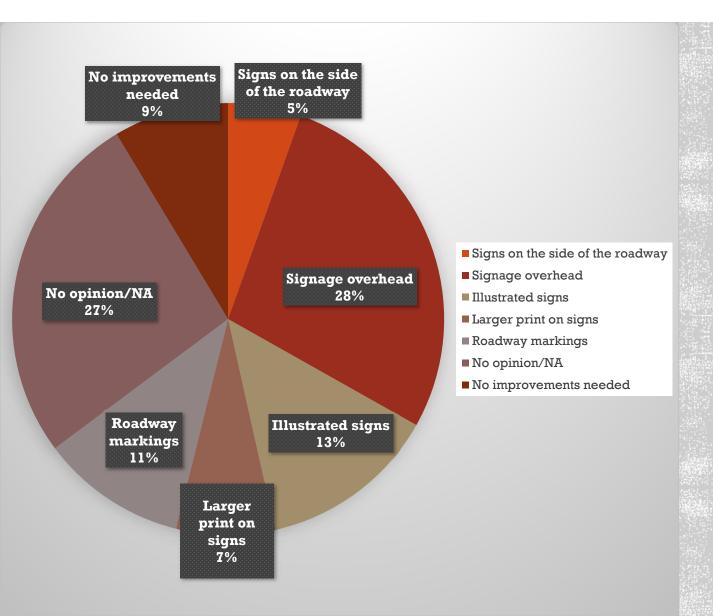
WHEN DRIVING TO THE AIRPORT, DO YOU BELIEVE THAT THE AIRPORT SHOULD HAVE:

- 37% of respondents prefer to continue with three existing entrances
- 40% of respondents want improvements and consolidation of access points



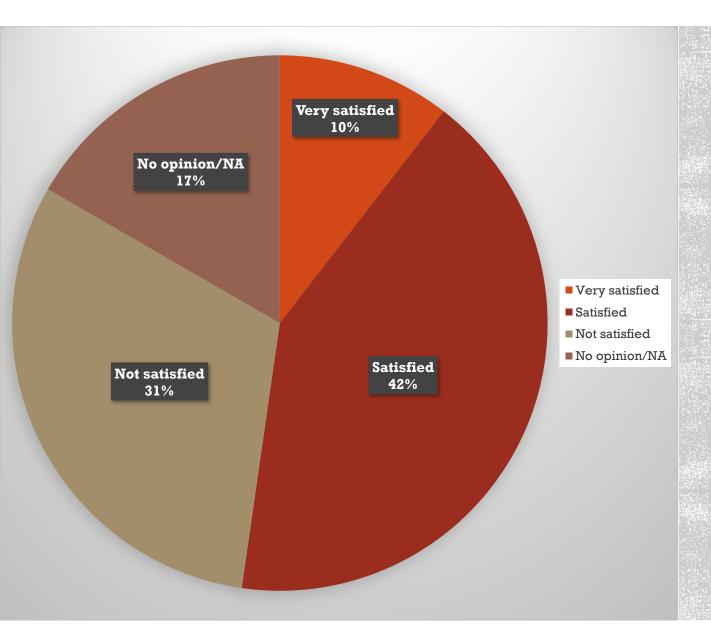
RATE YOUR EXPERIENCE OR THOUGHTS ON ROADWAY SIGNAGE GETTING TO THE TERMINALS:

 52% of respondents are satisfied with roadway signage



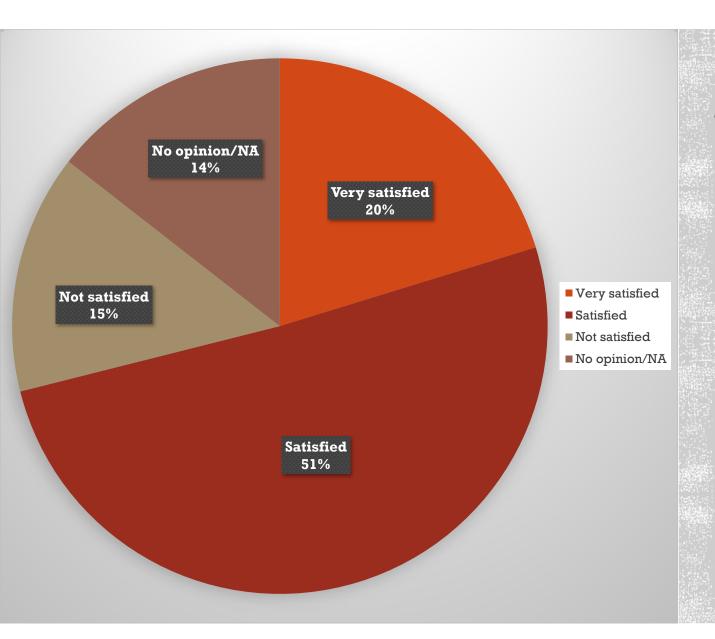
IF IMPROVEMENTS ARE NEEDED IN ROADWAY SIGNAGE, WHAT WOULD YOU RECOMMEND?

- Comments included:
 - Replace all signs be consistent and use different wording
 - Signage is unclear for terminal specifics
 - Signage is confusing on Lambert International Boulevard
 - Place airline names on signs
 - Arrivals and departures should be in separate lanes and ramps
 - Don't change anything



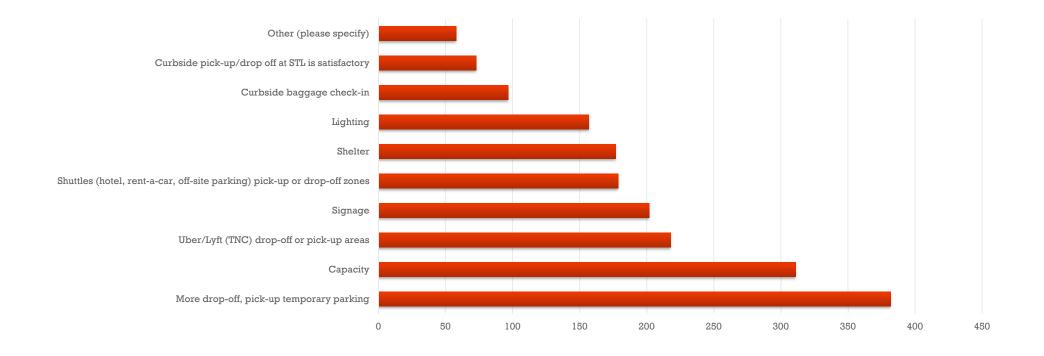
RATE YOUR EXPERIENCE WITH TERMINAL CURBSIDE PICKUP (ARRIVALS) AT STL:

- 52% of respondents are satisfied and very satisfied
- 31% of respondents are not satisfied



RATE YOUR EXPERIENCE WITH TERMINAL CURBSIDE DROP OFFS (DEPARTURES) AT STL:

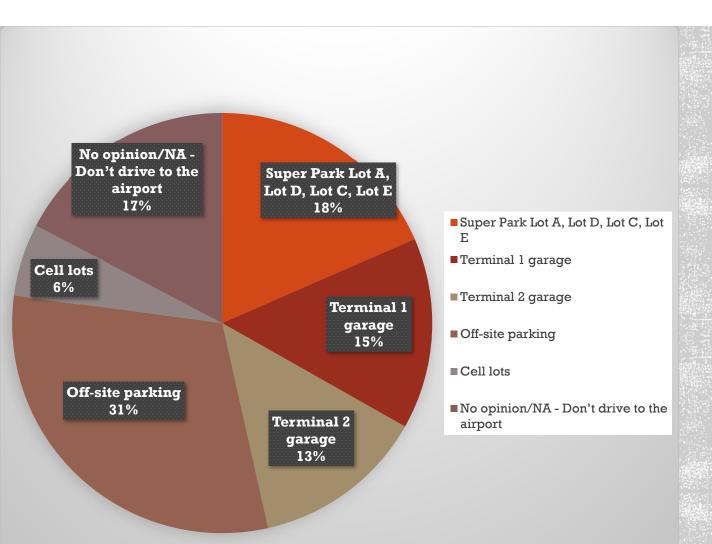
 71% of respondents are satisfied and very satisfied



-HOW COULD TERMINAL CURBSIDE PICKUP/DROPOFF BE IMPROVED?

Coordinate zone numbers inside terminal for travelers Sidewalk to parking lots Include pull-through drop off Enhance metrolink connectivity

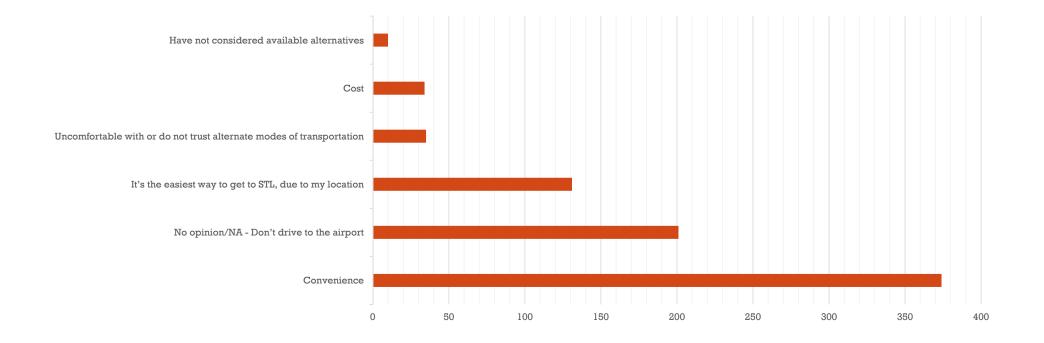




IF YOU DRIVE TO THE AIRPORT, WHERE DO YOU PARK?

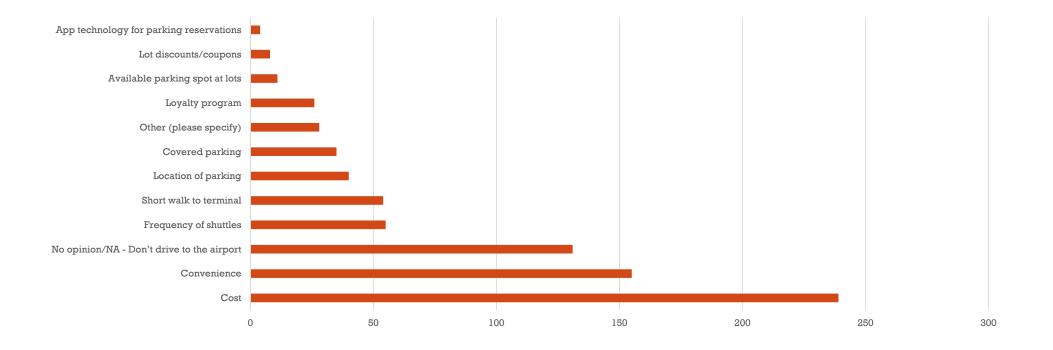
37% of respondents park off-site

[in survey #1 43% of respondents park in private lots]



WHY DO YOU CHOOSE TO DRIVE YOURSELF AND PARK AT THE AIRPORT?

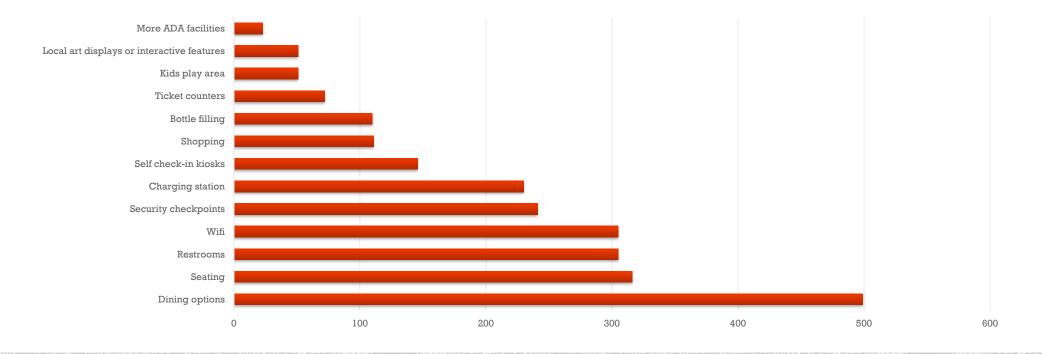




WHAT IS THE MOST IMPORTANT REASON WHEN SELECTING WHERE YOU PARK?

Business trip – company picks spot Safety and security Best cost and open spaces Highway access Electric vehicle parking options





HELP US PRIORITIZE RESPONSES BY PICKING TOP THREE FOR POTENTIAL TERMINAL IMPROVEMENTS.

Dining Options
Restrooms
Seating
Wifi
Security Checkpoints
Charging Stations



ZIP CODES RECEIVED

- 254 unique/different zip codes from 771 responses
- Highest respondent zip codes:
 - 28 in 63108
 - 25 in 63109
 - 21 in 63021
 - 20 in 63376 and 63303 (each)
 - 19 in 63368
 - 18 in 63116 and 63018 (each)