

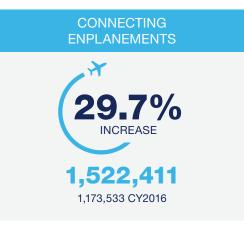
# CY2017 Passenger & Operation Statistics

## 71 Non-Stop Destinations\* 70 in CY2016





# **ENPLANEMENTS** 7,372,805 6,988,151 CY2016







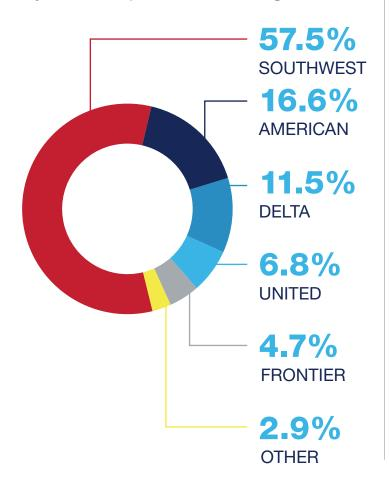
TOTAL PASSENGERS: 14,730,656

13,959,126 CY2016

THE STATE OF STL FLYSTL.COM

### Passengers & Operations

Airline Market Shares by Total Enplaned Passengers



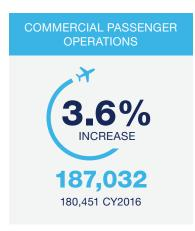
#### Aircraft Departures







#### Aircraft Operations\*





TOTAL AIRCRAFT OPERATIONS
196,405
190,560 CY2016
3.1%
INCREASE

flystl.com/reports
for the latest statistics
flystl.com/news
for the latest news

f facebook.com/flystl

@flystl

flystl

\*Aircraft Operations = takeoffs and landings